

6 Kingsdon

Manor Road, Somerton, TA11 7LN

Guide Price - £565,000 Tenure – Freehold Local Authority – Somerset Council

Summary

A fully renovated and beautifully presented stone cottage situated in the heart of this sought after village. Accommodation includes a large kitchen/family room and dining area with vaulted ceiling opening to the garden. Sitting room with wood burning stove, study/snug, utility area and WC. To the first floor there are three double bedrooms and bathroom, the master bedroom has an ensuite shower room. Stairs from the bedroom lead to a good size attic/dressing room. Outside there is a drive leading to off road parking and two garages, there are pleasant gardens to the rear.

Agents Note

One of the first floor bedrooms is above the neighbouring property therefore forming a flying freehold.

Services

Mains water, drainage and electricity are all connected. Council tax band D. Oil fired central heating to radiators. Under floor heating to the kitchen area, utility room and W/C.

Amenities

Kingsdon is a desirable and popular village within a conservation area, largely built of period blue lias properties with amenities to include church, popular pub, community shop and village hall. There is a beautiful village green and children's play park. Somerton is approximately 4 miles distance, where there is a wider range of amenities, the larger town Yeovil is approximately 8 miles to the south and Street is approximately 8 miles to the north. The mainline railway stations are located in Castle Cary, Yeovil and Taunton. The property is also well served by the A303 linking both central London and the South West, the M5 can be joined at junction 23. Kingsdon is located within easy reach of Millfield school and Hazelgrove Prep school.

Entrance Hall

Part glazed entrance door leads to the entrance hall with two radiators and built in storage cupboard. Stairs lead to the first floor.

Sitting Room 16' 2" x 13' 1" (4.93m x 4.00m)

With window to the front, radiator and fireplace housing a wood burning stove.







Kitchen/Family Room 26′ 11″ x 15′ 3″ max(8.20m x 4.65m max) With window to the front and side, French doors to the rear garden. Modern fully fitted kitchen comprising base units with breakfast peninsular unit and pantry cupboards. Fitted fridge freezer, dishwasher and AEG electric over, four ring induction hob and stainless steel extractor hood. Polished concrete floor with under floor heating. The dining area has a vaulted ceiling with two roof windows and exposed roof trusses.

Utility Area

With oil fired boiler providing hot water and central heating. Space and plumbing for washing machine and part glazed door to the garden.

WC

With window to the rear, low level WC and wash hand basin.

Study/Snug 12' 8" x 8' 11" (3.85m x 2.71m) With window to the rear and radiator.

Landing

With window to the rear, radiator and access to the loft space. Exposed floor boards.

Bedroom 1 16'8" x 12'0" (5.08m x 3.65m)

With window to the front and radiator Exposed floorboards and feature Victorian fireplace. A door with original staircase leading to the attic room which has exposed floorboards and window in the gable end.

Attic Room 21'2" x 11'3" (6.45m x 3.44m)

With window to side, this room is currently used as a dressing area.

En-Suite Shower Room

Modern suite with low level WC, was hand basin and low level WC. Ladder towel rail.

Bedroom 2 10' 10" x 8' 8" (3.30m x 2.63m)

With window to the front and radiator. Exposed floorboards.

Bedroom 3 10' 10" x 10' 9" (3.30m x 3.27m)

With window to the front and radiator. Exposed floorboards and feature Victorian fireplace

Bathroom

With window to the rear, low level WC, wash hand basin and panelled bath with mains shower over and screen. Ladder towel rail.

Outside

The property is approached from Manor Road to a shared driveway leading to a parking area and access to the garages.

To the immediate rear there is a patio area with stone retaining wall and steps leading to the garden. The garden is laid to lawn with flower and shrub beds.










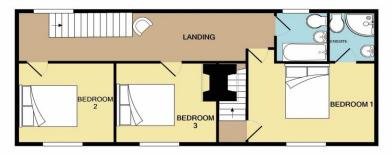






2ND FLOOR APPROX. FLOOR AREA 297 SQ.FT. (27.6 SQ.M.)

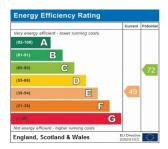
GROUND FLOOR APPROX. FLOOR AREA 888 SQ.FT. (82.5 SQ.M.)



1ST FLOOR APPROX. FLOOR AREA 701 SQ.FT. (65.1 SQ.M.)

TOTAL APPROX. FLOOR AREA 1886 SQ.FT. (175.2 SQ.M.)

White every attempt has been made to ensure the accuracy of the floor plan contained here, measurements of short attempt has been made to ensure the accuracy of the floor plan contained here, measurements of shorts were proposed on the statement of the plan is for illustrative purposes only and should be used as such by any prospective purchaser. The schement of the plan is for illustrative purposes only and should be used as such by any prospective purchaser. The schement of the plan is of illustrative purposes only and should be used as such by any prospective purchaser. The schement of the plan is of illustrative purposes only and should be used as such by any prospective purchaser. The schement of the plan is of illustrative purposes of the plan is of the plan in the plan is of the plan in the plan is of the plan in the plan is of illustrative purposes.





1 Brandon House, West Street, Somerton, TA11 7PS Tel: 01458 274153

email: somerton@georgejames.properties www.georgejames.properties



That they are in working order or fit for the purpose. A Buyer is advised to obtain verification from their Solicitor or Surveyor. References to the Tenure of a Property are based on information supplied by the Seller. The Agent has not had sight of the title documents. A Buyer is advised to obtain verification from their Solicitor. You are advised to check the availability of this property before travelling any distance to view. We have taken every precaution to ensure that these details are accurate and not misleading. If there is any point which is of particular importance to you, please contact us and we will provide any information you require. This is advisable, particularly if you intend to travel some distance to view the property. The mention of any appliances and services within these details does not imply that they are in full and efficient working order. These particulars are in draft form awaiting Vendors confirmation of their accuracy. These details must therefore be taken as a guide only and approved details should be requested from the agents.